A Part of Something Bigger ™



QUANEX TO ACQUIRE TYMAN

APRIL 22, 2024

© 2024 Quanex | QUANEX.COM

.

.....

. - - ------. 1.11 10.00 . . .

A Part of Something Bigger ™

TODAY'S PRESENTERS



George Wilson

Chairman of the Board, President and CEO



Scott Zuelhke

Senior Vice President, CFO and Treasurer



DISCLAIMER

NOT FOR RELEASE, PRESENTATION, PUBLICATION OR DISTRIBUTION IN WHOLE OR IN PART IN, INTO OR FROM ANY JURISIDICTION WHERE TO DO SO WOULD CONSTITUTE A VIOLATION OF THE RELEVANT LAWS OR REGULATIONS OF SUCH JURISDICTION.

This presentation has been prepared by Quanex ("Quanex") solely in connection with its recommended acquisition of Tyman plc ("Tyman") (the "Acquisition"). These slides do not purport to contain all the information that may be necessary or desirable to fully and accurately evaluate Quanex, Tyman or the business prospects of the Acquisition. The information set out in this presentation is not intended to form the basis of any contract. By attending (whether in person, by telephone or webcast) this presentation or by reading the presentation slides, you agree to the conditions set out below. This presentation (including any oral briefing and any question-and-answer in connection with it) is not intended to, and does not constitute, represent or form part of any offer invitation or solicitation of any offer to purchase, otherwise acquire, subscribe for, sell or otherwise dispose of, any securities or the solicitation of any vote or approval in any jurisdiction. No securities are being offered to the public by means of this presentation. You should conduct your own independent analysis of Quanex, Tyman and the Acquisition, including consulting your own independent advisers in order to make an independent determination of the suitability, merits and consequences of the Acquisition. You should not base any behaviour in relation to financial instruments related to Quanex's or Tyman's securities or any other securities and investments on information contained in this presentation until after such information is made publicly available by Quanex or Tyman or any of their advisers. Any dealing or encouraging others to deal on the basis of such information may amount to insider dealing under applicable legislation. This presentation is being made available only to persons who are permitted by law to receive it.

None of Quanex, Tyman, their members or shareholders, subsidiaries, affiliates, associates, or their respective directors, officers, partners, employees, representatives and advisers (the "Relevant Parties") makes any representation or warranty, express or implied, as to the accuracy or completeness of the information contained in this presentation, or otherwise made available, nor as to the reasonableness of any assumption contained herein or therein, and any liability therefore (including in respect of direct, indirect, consequential loss or damage) is expressly disclaimed. Nothing contained herein or therein is, or shall be relied upon as, a promise or representation, whether as to the past or the future and no reliance, in whole or in part, should be placed on the fairness, accuracy, completeness or correctness of the information contained herein or therein. Further, nothing in this presentation should be construed as constituting legal, business, tax, actuarial, financial or other specialist advice.

This presentation should be read in conjunction with the announcement made by Quanex and Tyman pursuant to Rule 2.7 of the UK Code on Takeovers and Mergers (the "City Code") (the "2.7 Announcement") and the scheme document to be published by Tyman (or, if the Acquisition is implemented by way of a takeover offer, the offer document) (the "Public Documents") in connection with the Acquisition, which are available or (as appropriate) will be made available in due course at https://www.roadto2b.com. Any decision taken in relation to the Acquisition should only be taken by reference to the information set out in (or otherwise incorporated by reference into) the Public Documents.

Quanex has engaged UBS as sole financial advisor in connection with the transaction referred to herein. UBS is acting exclusively for Quanex and no one else in connection with the possible offer and the contents of this announcement. In connection with such matters, UBS will not regard any other person as its client, nor will it be responsible to any other person for providing the protections afforded to its clients or for providing advice in relation to the process, contents of this announcement or any other matter referred to herein.

Forward Looking Statements

This presentation contains "forward-looking statements". These statements are based on the current expectations of the management of Quanex and/or Tyman and are naturally subject to uncertainty and changes in circumstances. The forward-looking statements contained in this presentation include statements relating to the expected effects of the Acquisition on Tyman and/or Quanex, the expected timing and scope of the Acquisition, and other statements other than historical facts. Forward-looking statements include statements typically containing words such as "will", "may", "should", "believe", "intends", "expects", "anticipates", "targets", "estimates" and words of similar import and including statements relating to future capital expenses, revenues, economic performance, financial conditions, divided policy, losses and future prospects and business and management strategies and the expansion and growth of the operations of Quanex or Tyman. Although Tyman and/or Quanex believes that the expectations relected in such forward-looking statements are reasonable, Tyman and/or Quanex actual results and developments to differ materially from those expressed or implied by such forward looking statements. These factors include: the possibility that the Acquisition will not be completed on a timely basis or at all, whether due to the failure to satisfy the conditions of the Acquisition (including approvals or clearances from regulatory and other agencies and bodies) or otherwise, general business and economic conditions globally, industry trends, competition, changes in political and economic stability, disruptions in business operations when (and if) the Acquisition is implemented, the inability of the combined company to integrate successfully Quanex's and Tyman's operations of Quanex's most recent reports on Form 10-Q, the combined company to integrate successfully Quanex's most recent reports on Form 10-Q, the combined company to not regrate and other risk factors is contained in the Risk Factors sections of Quanex's mo

These forward-looking statements are based on numerous assumptions regarding the present and future business strategies of such persons and the environment in which each will operate in the future. By their nature, these forward-looking statements involve known and unknown risks, as well as uncertainties because they relate to events and depend on circumstances that will occur in the future. The factors described in the context of such forward-looking statements in this presentation may cause the actual results, performance or achievements of any such person, or industry results and developments, to be materially different from any results, performance or achievements expressed or implied by such forward-looking statements. No assurance can be given that such expectations will prove to have been active persons active developments are the date of this presentation. All subsequent or all or written forward-looking statements are their entirety by the cautionary test statements are bave. Neither of Quanex or Tyman undertakes any obligation to update publicly or revise forward-looking statements, whether as a result of new information, future events or otherwise, except to the extent required by applicable law, regulation or stock exchange rules.



DISCLAIMER (cont'd)

Non-GAAP Terminology Definitions and Disclaimers

EBITDA (defined as net income or loss before interest, taxes, depreciation and amortization and other, net) and Adjusted EBITDA (defined as EBITDA further adjusted to exclude purchase price accounting inventory step-ups, transaction costs, certain severance charges, gain/loss on the sale of certain fixed assets, restructuring charges, stock-based compensation and asset impairment charges) are non-GAAP financial measures that Quanex and/or Tyman uses to measure operational performance and assist with financial decision-making. Adjusted Operating Profit (defined as operating profit adjusted for depreciation, amortization, lease liability interest and Right-of-Use (RoU) asset depreciation) is a non-GAAP financial measure that Quanex and/or Tyman believes provides a measure of operating leverage. Net Debt is defined as total debt (outstanding balance on the revolving credit facility and term floan, plus financial lease obligations) less cash and cash equivalents. The leverage ratio of Net Debt to LTM Adjusted EBITDA is a financial performance when comparing results to other investors and financial analysts investors in understanding financial performance when comparing results to other investment opportunities. The presented non-GAAP measures on a forward-looking non-GAAP financial measures to the most directly compariable. Cuanex and/or Tyman do not intend for this information to be considered in isolation or as a substitute for other measures prepared in accordance with U.S. GAAP. Quanex and/or Tyman do not provide a reconciliation of forward-looking basis because to the most directly compariable certain future events. These items are uncertain, depend on various factors, and could have a material impact on GAAP financial measures to the period presented for depreciation of forward-looking basis because to the precision necessary to provide a measure for operating performance. Coverage is a financial measure that Quanex and/or Tyman believes is useful to investors and financial measures may not be the same as tho

Please see the appendix at the end of this presentation for more information on all presented historical non-GAAP financial measures and reconciliations to the most directly comparable GAAP measures.

No Offer or Solicitation

The information contained on this presentation is not intended to and does not constitute an offer to sell or the solicitation of an offer to subscribe for or buy or an invitation to purchase or subscribe for any securities or the solicitation of any vote or approval in any jurisdiction pursuant to the transaction or otherwise, nor shall there be any sale, issuance or transfer of securities in any jurisdiction in contravention of applicable law. In particular, this communication is not an offer of securities for sale into the United States or in any other jurisdiction. No offer of securities shall be made in the United States absent registration under the U.S. Securities Act of 1933, as an ended (the "Securities Act"), or pursuant to an exemption from, or in a transaction not subject to, such registration requirements. Any securities issued in the transaction are anticipated to be issued in reliance upon available exemptions from such registration requirements pursuant to Securities Act. The transaction will be made solely by means of the scheme document to be published by Tyman in due course, or (if applicable) pursuant to an offer document to be published by Quanex, which (as applicable) would contain the full terms and conditions of the transaction or should be made only on the basis of the information contained in such document(s). If, in the future, Quanex ultimately seeks to implement the transaction by way of a takeover offer or otherwise in a manner that is not exempt from the registration requirements of the Securities Act, that offer will be made in compliance with applicable US laws and regulations.

This presentation does not constitute a prospectus or a prospectus exempted document.

Important Additional Information will be Filed with the SEC

In connection with the transaction, Quanex is expected to file with the U.S. Securities and Exchange Commission (the "SEC") a proxy statement (the "Proxy Statement"). Before making any voting decision, Quanex's stockholders are urged to read the proxy statement, including the scheme document (or, if applicable, the offer document), and other relevant documents filed or to be filed with the sec in connection with the transaction or incorporated by reference in the proxy statement (if any) carefully and in their entirety when they become available because they will contain important information about the transaction and the parties to the transaction. Quanex's stockholders and investors will be able to obtain, without charge, a copy of the Proxy Statement, including the scheme document and/or offer document (as referred to above), and other relevant documents (when available) from the SEC's website at http://www.sec.gov. Quanex's stockholders and investors will also be able to obtain, without charge, a copy of the Proxy Statement, including the scheme document and/or offer document (as referred to above), and other relevant documents (when available) by directing a written request to Quanex (Attention: Investor Relations), or from Quanex's website at https://www.investors.quanex.com.

Participants in the Solicitation

Quanex and certain of its directors and executive officers and employees may be considered participants in the solicitation of proxies from the stockholders of Quanex in respect of the transactions contemplated by the scheme document. Information regarding the persons who may, under the rules of the SEC, be deemed participants in the solicitation of the stockholders of Quanex in connection with the transaction, including a description of their direct or indirect interests, by security holdings or otherwise, will be set out in the scheme document when it is filed with the SEC. Information regarding Quanex's directors and executive officers is contained in Quanex's Annual Report on Form 10-K for the fiscal year ended October 31, 2023 and its annual meeting proxy statement on Schedule 14A, dated January 25, 2024, which are filed with the SEC.

The directors of Quanex accept responsibility for the information contained in this presentation which relates to Quanex. To the best of the knowledge and belief of Quanex's directors (who haven taken all reasonable care to ensure that such is the case). the information contained in this presentation is in accordance with the facts and does nor omit anything likely to affect the import of such information.



TRANSACTION OVERVIEW

OFFER	 Recommended cash and share offer valuing Tyman at approximately \$1.1 billion⁽¹⁾ in enterprise value
CONSIDERATION	 Under the terms of the Acquisition, Tyman shareholders will receive 400.0 pence per each Tyman share they own, a 35.1% premium above Tyman's closing share price of 296.0 pence as of April 19, 2024. The 400.0 pence offer is comprised of 240.0 pence in cash and 0.05715 shares of Quanex common stock. A Capped All-Share Alternative ("CASA") of 0.14288 shares of Quanex stock per each Tyman share will be also made available for up to 25% of Tyman's shares outstanding Tyman shareholders are expected to hold between approximately 30% and 32% pro forma ownership at closing⁽²⁾
DIVIDEND	 9.5 pence final dividend to Tyman shareholders, as declared by Tyman on March 7, 2024, for 2023A fiscal year end
FINANCING	 "Funds certain" debt financing for the cash portion of the consideration, as required under the UK Takeover Code New \$750 million Term Loan A, reduced by \$250 million draw on upsized (\$475 million) Revolving Credit Facility ("RCF") Approximately \$486 million in shares of Quanex stock issued to existing Tyman shareholders⁽²⁾ Anticipated pro forma net leverage of approximately 2.1x⁽³⁾ with rapid deleveraging through strong cash flows

Source: Company and Tyman filings.

Net leverage based on expected net debt and Enlarged Group Adjusted EBITDA at October 31, 2024 after taking into account the full impact of run-rate cost synergies. Assumes GBP:USD exchange rate of 1.2373 as of April 19, 2024. Enlarged Group means the enlarged group following completion of the Acquisition, comprising Quanex and Tyman.



Notes:

⁽¹⁾ Tyman enterprise value is based on Tyman standalone net debt as of FY 2023A.

⁽²⁾ (3) Dependent on shareholder elections on a fully diluted basis. Assumes GBP: USD exchange rate of 1.2373 as of April 19, 2024.

TRANSACTION OVERVIEW (cont'd)

FINANCIAL IMPACT	 The combined business would have pro forma revenue of approximately \$2 billion⁽¹⁾ and pro forma Adjusted EBITDA of approximately \$310 million^{(1),(2),(3)} in FY 2023A (including identified cost synergies) Expected cost synergies of approximately \$30 million per year with potential for additional revenue synergies Accretive to EBITDA margin^{(1),(2),(3)} Materially EPS accretive in Year 1⁽³⁾
PATH TO CLOSE	 Transaction currently expected to close in the second half of calendar year 2024 Shareholder approval required by both Quanex and Tyman shareholders Tyman shareholder approval (majority in number of those voting holding at least 75% of the voting shares must be in favor) Quanex stockholder approval (representing at least a majority of the shares of common stock entitled to vote thereon) Close subject to regulatory approval

Source: Company and Tyman filings, management projections.

Based on Quanex LTM October 31, 2023 and Tyman LTM December 31, 2023 financials. Assumes GBP: USD exchange rate of 1.2439 for 2023.

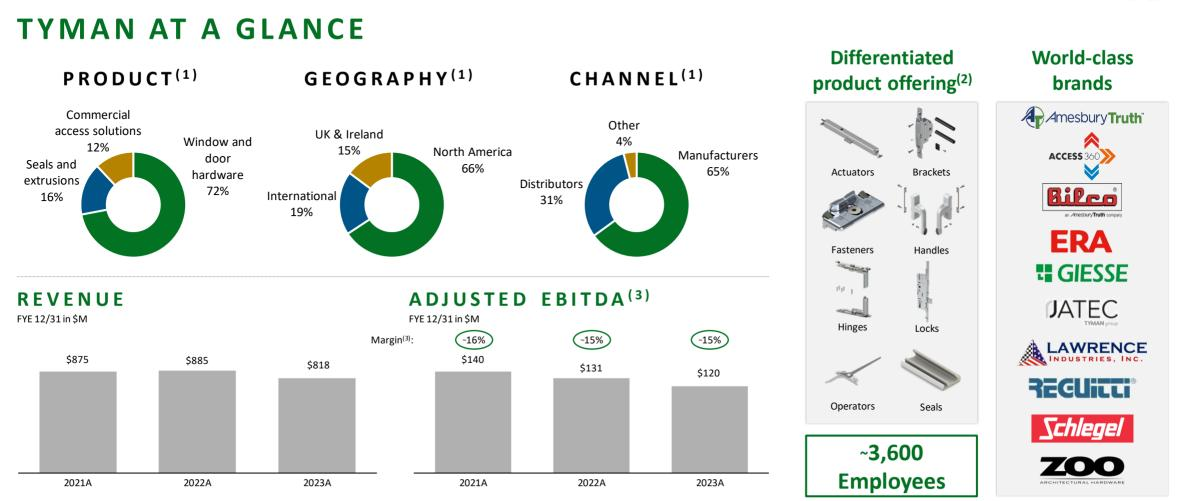
(1) (2) (3) Reconciliations of Quanex Adjusted EBITDA and Tyman Adjusted EBITDA are available in the appendix of this presentation. Pleas e see page 9 of this presentation for the calculation of pro forma Adjusted EBITDA.

Includes approximately \$30M of run-rate cost synergies in PF FY 2024E.



Notes:

A Part of Something Bigger [™]



Leading provider of differentiated, highly-engineered products supported by value-added services

Source: Tyman filings

(1) Revenue by product and geography split as of FY 2023A based on December 31, 2023 Tyman year end. Revenue by channel split based on September 2023 Introduction to Tyman presentation.

(2) Represents a small selection of Tyman's expansive product portfolio.

(3) Reconciliations of Tyman Adjusted EBITDA and Adjusted EBITDA margin (Adjusted EBITDA / Revenue) are available in the appendix of this presentation.



Notes: Assumes GBP:USD exchange rate of 1.3758 for 2021, GBP:USD exchange rate of 1.2366 for 2022 and GBP:USD exchange rate of 1.2439 for 2023.

A Part of Something Bigger [™]

TRANSFORMATIONAL ACQUISITION WITH HIGHLY COMPELLING INDUSTRIAL LOGIC

1	
Т	
	1

Creation of an approximately \$2 billion⁽¹⁾ global engineered components supplier with leading positions



Highly complementary and strategic fit across products and geographies



Establishes significant global manufacturing footprint with differentiated capabilities



Significant synergy potential driving enhanced margin and cash flow profile

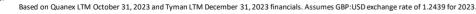


Fully aligned with BIGGER strategic roadmap for growth and value creation



Strong balance sheet and operating platform well-positioned for deleveraging and future growth







1 CREATION OF AN APPROXIMATELY \$2 BILLION GLOBAL ENGINEERED COMPONENTS SUPPLIER WITH LEADING POSITIONS

Financials aligned to FY 2023A ⁽¹⁾	Quanex	+ 🔘 TYMAN	= COMBINED	
REVENUE	\$1,131M	~\$818M	~\$1,949M	Significantly enhanced scale
ADJUSTED EBITDA	\$160M ⁽²⁾	~\$120M ⁽²⁾	~\$310M ⁽³⁾	Material, actionable cost synergies
ADJUSTED EBITDA MARGIN	14% ⁽²⁾	~15% ⁽²⁾	~16%	Meaningful margin expansion

DELIVERS AN ENHANCED OFFERING OF DIFFERENTIATED ENGINEERED COMPONENTS FOR OEMS

Insulating Glass Spacers	Window & Door Components (grills, cladding, thresholds, etc.)	Window & Patio Profiles and Screens	
Window & Door Seals and Extrusions	Window & Door Hardware (locks, hinges, handles, decorative, etc.)	Commercial Access Solutions (riser doors, roof hatches, railings, etc.)	
Smartware & Automation (electronic access, sensors, alarms, etc.)	Cabinet Components (doors, fronts, frames, etc.)	Other Components (vinyl fencing, custom mixing, flashing tape, etc.)	

Source: Company and Tyman filings.

Notes: Assumes GBP: USD exchange rate of 1.2439 for 2023.

(2) Reconciliations of Adjusted EBITDA and Adjusted EBITDA margin (Adjusted EBITDA / Revenue) for both Quanex and Tyman are available in the appendix of this presentation.

(3) Includes FY 2023A Adjusted EBITDA for Quanex and Tyman and approximately \$30M of run-rate cost synergies.

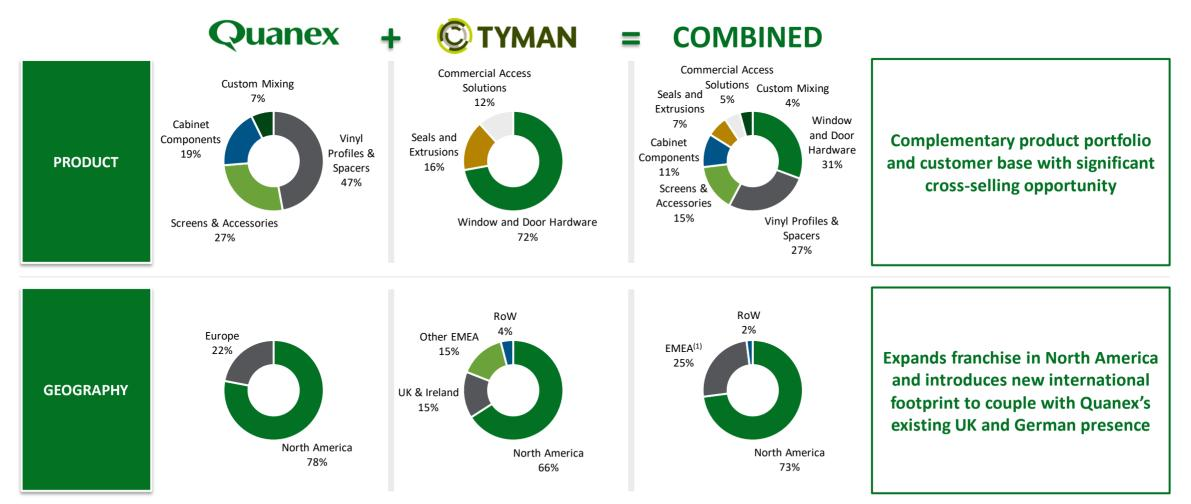


⁽¹⁾ Based on historical FY 2023A financial figures using October 31, 2023 year end for Quanex and December 31, 2023 year end for Tyman.

A Part of Something Bigger [™]

uanex

2 HIGHLY COMPLEMENTARY AND STRATEGIC FIT ACROSS PRODUCTS AND GEOGRAPHIES



Source: Company and Tyman filings.

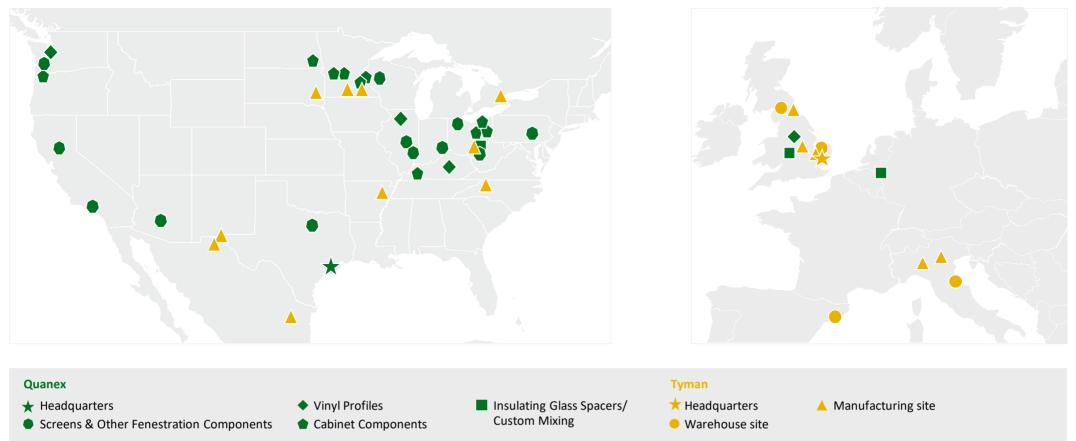
Notes: Product and geography mix based on Quanex LTM October 31, 2023 and Tyman LTM December 31, 2023 revenue. Assumes GBP: USD exchange rate of 1.2439 for 2023.

EMEA includes Europe, UK & Ireland and Other EMEA segments.

3 ESTABLISHES SIGNIFICANT GLOBAL MANUFACTURING FOOTPRINT WITH DIFFERENTIATED CAPABILITIES

NORTH AMERICA

EUROPE



Source: Annual reports and latest company information

Notes: Maps do not show Tyman's distribution facilities in Latin America (1), Central Europe and Middle East (2) and Asia Pacific (4). Quanex sites based on March 2024 Investor Presentation. Tyman sites based on 2023 financial reporting accounting for shutdown of Hamburg facility and consolidation of UK commercial access facilities.

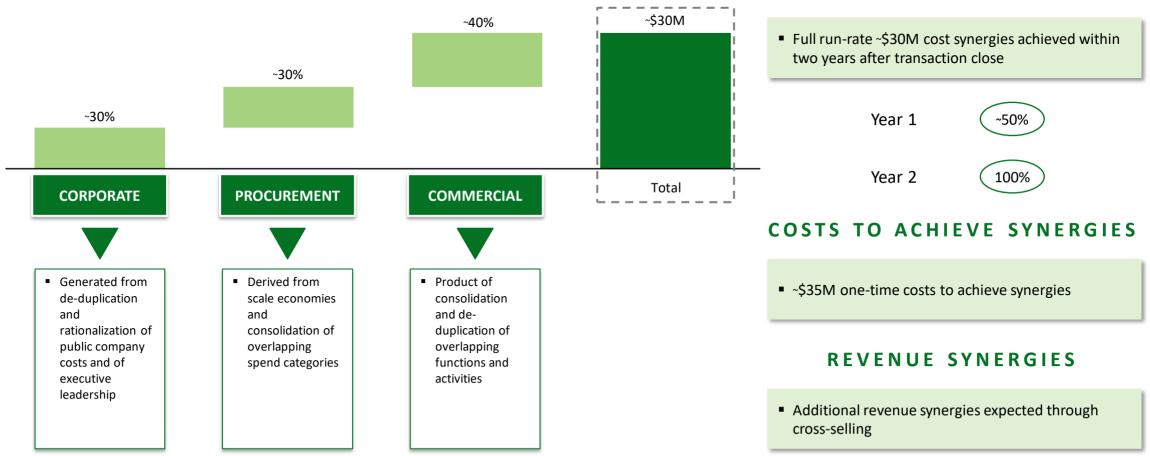


A Part of Something Bigger [™]

SYNERGY TIMING

A SIGNIFICANT SYNERGY POTENTIAL DRIVING ENHANCED MARGIN AND CASH FLOW PROFILE

~\$30 MILLION RUN-RATE COST SYNERGIES



Notes: Based on Quanex directors' review and analysis of potential cost synergies on factors deemed influenceable by Quanex. See the paragraph entitled "Quantified Financial Benefits Statement" on page 22 of this presentation. **12** © 2024 Quanex | Q U A N E X. C O M



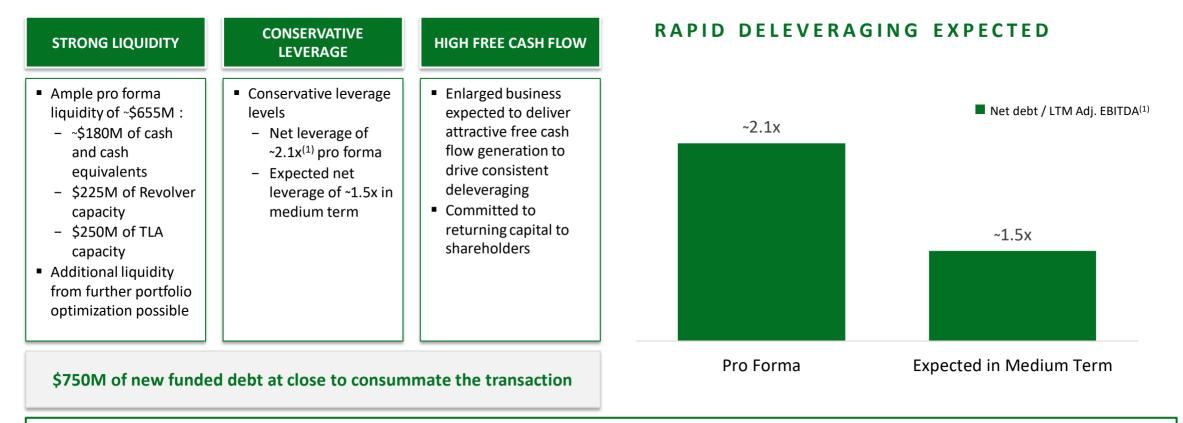


5 FULLY ALIGNED WITH BIGGER STRATEGIC ROADMAP FOR GROWTH AND VALUE CREATION

	Key elements of the strategy	Tyman contribution
Bold	 Acquisition-driven growth in key areas 	 Enhances product offering and helps capture additional market opportunities Moves Quanex toward its \$2B revenue objective
nnovative	 Drive innovation across business 	 Expand new product development capabilities and market insight Greater customer reach and key outsourcing partner
G rowth-focused	 Maximize growth potential in existing markets incorporating technology across the platform 	 Bolster global growth potential and strength of franchise Stronger ability to deliver above market growth
G _{lobally} -oriented	 Expand global manufacturing footprint 	 Enhances manufacturing footprint in US, UK and Germany and expands into Southern Europe, Asia Pacific and Latin America
Engaged	 Maximize positive impact for all stakeholders 	 Strong mutual commitment to a sustainability framework, while helping customers drive the business model through efficient operations
Responsive	 Respond quickly to opportunities and new technologies 	 Ability to further streamline and transform operations More efficient manufacturing footprint and more flexible operations



6 STRONG BALANCE SHEET AND OPERATING PLATFORM WELL-POSITIONED FOR DELEVERAGING AND FUTURE GROWTH



Quanex's balance sheet and liquidity remain strong, enabling continued investment in organic growth opportunities with the aim to deliver superior returns for investors

(1) Net leverage based on expected net debt and Enlarged Group Adjusted EBITDA at October 31, 2024 after taking into account the full impact of run-rate cost synergies. Assumes GBP: USD exchange rate of 1.2373 as of April 19, 2024. **14** © 2024 Quanex | Q U A N E X. C O M



MANAGING OUR INTEGRATION

WHAT WE PLAN TO DO

Retain the best talent from each of Quanex and Tyman to ensure a "best-in-class" offering

Continue synergy assessment to consider additional synergy benefits

Align the performance of operations from both entities to maximize effectiveness

Optimize the geographical footprint

Continue to run a prudent balance sheet - financial flexibility to pursue further inorganic growth opportunities

HOW WE WILL DO IT



Integration to be ~50% completed within 12 months post transaction close



TRANSACTION PROCESS AND PATH TO CLOSE

PROCESS AND APPROVALS

Implemented via UK Scheme of Arrangement⁽¹⁾

Irrevocable undertaking from Teleios covering approximately 16.4% of issued share capital of Tyman to vote in favor of the transaction and elect for the CASA to the full amount

Approvals required:

- Tyman shareholder approval (majority in number of those voting holding at least 75% of the voting shares must be in favor)
- Quanex stockholder approval (representing at least a majority of the shares of common stock entitled to vote thereon)
- Customary regulatory approvals

Current expected completion in second half of calendar year 2024

Quanex reserves the right to switch to a takeover offer (with the consent of the UK Takeover Panel and subject to the terms of the agreements with Tyman)
 © 2024 Quanex | QUANEX.COM



TRANSFORMATIONAL ACQUISITION WITH HIGHLY COMPELLING INDUSTRIAL LOGIC



Creation of an approximately \$2 billion⁽¹⁾ global engineered components supplier with leading positions



Highly complementary and strategic fit across products and geographies



Establishes significant global manufacturing footprint with differentiated capabilities



Significant synergy potential driving enhanced margin and cash flow profile



Fully aligned with BIGGER strategic roadmap for growth and value creation



Strong balance sheet and operating platform well-positioned for deleveraging and future growth



Based on Quanex LTM October 31, 2023 and Tyman LTM December 31, 2023 financials. Assumes GBP: USD exchange rate of 1.2439 for 2023.


17 © 2024 Quanex | QUANEX.COM



A Part of Something Bigger

A Part of Something Bigger [∞]

APPENDIX



QUANEX GAAP/NON-GAAP RECONCILIATION

	(USD in thousands) Twelve Months Ended October 31, 2023			(USD in thousands)		
Reconciliation of Adjusted EBITDA			Reconciliation of Adjusted EBITDA margin	Twelve Months Ended October 31, 2023		
	Reconciliat	ion		Reconcilia	ation	
Net income as reported	\$	82,501	Revenue as reported	\$	1,130,586	
Income tax expense		14,545	Adjusted EBITDA		159,595	
Other, net		5,519	Adjusted EBITDA margin		14%	
Interest expense		8,136				
Depreciation and amortization		42,866				
EBITDA		153,567				
Cost of sales ⁽¹⁾		13				
Selling, general and administrative ^{(1),(2)}		6,015				
Adjusted EBITDA	\$	159,595				



TYMAN EBITDA RECONCILIATION

	(GBP in millions unless otherwise stated)					
Reconciliation of the Last Three Years Adjusted EBITDA	Twelve Months Ended December 31, 2023	Twelve Months Ended December 31, 2022	Twelve Months Ended December 31, 2021			
	Reconciliation	Reconciliation	Reconciliation			
Operating Profit	60	71	73			
Restructuring Costs	7	6	(0)			
CEO Transition Costs	1	0	0			
M&A Costs	1	0	(1)			
Argentina Devaluation Charge	1	0	0			
Impairment	0	0	0			
Amortization of Acquired Intangible Assets	14	18	18			
Adjusted Operating Profit	84	95	90			
Depreciation of PP&E and RoU assets	20	20	12			
Amortization of computer software	3	2	1			
Interest payable of lease liabilities	(3)	(3)	(1)			
RoU assets depreciation	(8)	(7)				
Share-based payments - equity settled	1	1	1			
Covenant EBITDA	98	107	103			
Less: Share-based payments - equity settled ⁽¹⁾	(1)	(1)	(1)			
Adjusted EBITDA	£ 97	£ 106	£ 102			
Adjusted EBITDA (in USD)	\$ 120	\$ 131	\$ 140			
Memo (GBP:USD exchange rate):	1.2439	1.2366	1.3758			

Notes: Reconciliation calculated based on publicly available sources (Tyman Results for the year ended 31 December 2023 published March 7, 2024 and Tyman Results for the year ended 31 December 2022 published March 2, 2023). (1) Adjusted EBITDA burdened by share-based payment expense to align with Quanex accounting policy.



TYMAN EBITDA MARGIN RECONCILIATION

	(GBP in millions unless otherwise stated)						
Reconciliation of the Last Three Years Adjusted EBITDA Margin				Twelve Months Ended December 31, 2022		Twelve Months Ended December 31, 2021	
	Rec	onciliation	R	econciliation	I	Reconciliation	
Revenue	£	658	£	716	£	636	
Revenue (in USD)	\$	818	\$	885	\$	875	
Adjusted EBITDA	£	97	£	106	£	102	
Adjusted EBITDA (in USD)	\$	120	\$	131	\$	140	
Adjusted EBITDA Margin		15%		15%		16%	

Notes: Reconciliation calculated based on publicly available sources (Tyman Results for the year ended 31 December 2023 published March 7, 2024 and Tyman Results for the year ended 31 December 2022.



QUANTIFIED FINANCIAL BENEFITS STATEMENT

This document contains statements of estimated cost savings and synergies (together, the "Quantified Financial Benefits Statement") arising from the Acquisition.

A copy of the Quantified Financial Benefits Statement is set out below:

The Quanex Directors, having reviewed and analyzed the potential cost synergies of the Transaction, and taking into account the factors they can influence, believe that the Enlarged Group can deliver approximately \$30 million of pre-tax recurring cost synergies on an annual run-rate basis, expected to be realized by the end of the second full year following completion of the Transaction.

The quantified cost synergies, which are expected to originate from the cost bases of both Quanex and Tyman, are expected to be realized primarily from:

- approximately 30 per cent. in corporate and listing related costs, generated from de-duplication and rationalisation of public company costs and of executive leadership;
- approximately 30 per cent. in procurement savings from scale economies and consolidation of overlapping spend categories; and
- approximately 40 per cent. in savings from consolidation and de-duplication of overlapping administrative and commercial functions and activities.

The Quanex Directors expect approximately 50 per cent. of these cost synergies to be achieved by the end of the first 12-month period following completion of the Transaction and the full run-rate by the second anniversary of completion of the Transaction. The Quanex Directors estimate that the realization of the identified cost synergies will result in one-off costs to achieve of approximately \$35 million in aggregate over the first two years post completion of the Transaction. Potential areas of dis-synergy expected to arise in connection with the Transaction have been considered and were determined by the Quanex Directors to be immaterial for the analysis.

The identified cost synergies will occur as a direct result of the success of the Transaction and would not be achieved on a standalone basis. The identified cost synergies reflect both the beneficial elements and relevant costs.

Bases of Belief and Principal Assumptions for the Quantified Financial Benefits Statement

In preparing the Quantified Financial Benefits Statement, Tyman has provided Quanex with certain operating and financial information to facilitate a detailed analysis in support of evaluating the potential synergies available from the Transaction. Where possible, estimated benefits and costs have been calculated on a bottom-up basis. In circumstances where data has been limited for commercial, regulatory, or other reasons, Quanex management has made estimates and assumptions to aid its development of individual synergy initiatives. The assessment and quantification of the potential synergies have, in turn, been informed by the Quanex management's industry experience and knowledge of the existing businesses, together with consultation with Tyman. The synergy assumptions have been risk-adjusted.

The cost bases used as the basis for the Quantified Financial Benefits Statement are Quanex last twelve months to 31 January 2024 (with adjustments made to reflect non-recurring items) and manpower costs and headcount data as of 25 March 2024, and Tyman audited financial results and headcount data for the year ending 31 December 2023 (with adjustments made to reflect non-recurring items and expected future changes in certain costs).

In arriving at the Quantified Financial Benefits Statement, the Quanex Directors have assumed:

- No material change to macroeconomic, political, legal, or regulatory conditions in the markets or regions in which Quanex and Tyman operate;
- No material change in accounting standards;
- No material change in the underlying operations of either business from the Transaction;
- No material impact from divestments from either the Quanex or Tyman existing businesses;
- No material change in tax legislation, tax rates, or other legislation in the UK or US that could materially impact the ability to achieve any benefits;
- No material change in current foreign exchange rates;
- Foreign exchange conversions based on 3 April 2024 spot rates;
- The Enlarged Group will be publicly listed in the United States.

In addition, the Quanex Directors have assumed that the cost synergies are substantively within Quanex's control, albeit that certain elements are dependent in part on negotiations with third parties.

Reports

As required by Rule 28.1(a) of the Takeover Code, KPMG, as reporting accountants to Quanex, and UBS AG, London Branch, as sole financial advisor to Quanex, have provided the reports required under that Rule. Copies of these reports are included in the announcement made by Quanex Building Products Corporation and Tyman plc on or about the date of this document.

Notes:

The Quantified Financial Benefits Statement relates to future actions and circumstances which, by their nature, involve risks, uncertainties and contingencies. In addition, due to the scale of the Enlarged Group, there may be additional changes to the Enlarged Group's operations. As a result, the estimated synergies referred to may not be achieved, or may be achieved later or sooner than estimated, or those achieved could be materially different from those estimated.

The Quantified Financial Benefits Statement should not be construed as a profit forecast or interpreted to mean that Quanex's earnings in the first full year following completion of the Acquisition, or in any subsequent period, will necessarily match or be greater than or be less than those of Quanex or Tyman for the relevant preceding financial period or any other period.

For the purposes of Rule 28 of the Takeover Code, the Quantified Financial Benefits Statement is the responsibility of Quanex and the Quanex Directors.

